



DESCRIPTION

Westside is a multifunctional system that elegantly rewrites the experience of the living area. The padded modules come together to create the most diverse configurations – from the two-face island to the classic corner sofa – while the elements such as the ergonomic chaise longue, the movable backrest, and the coffee tables enrich its functionality. An archetype of conviviality to be experienced with maximum freedom.





TECHNICAL DESCRIPTION

Tipology Seamless sofa, to be freely composed.

Structure Wood and by-products

Base Solid wood toulipier painted matt brown nickel

Pre - cover Cotton cloth and feather

Final cover Removable in fabric - leather


Backrest and seat cushion Multi-density polyurethane


Roll-cushion Expanded polyurethane

Optional cushion Cotton cloth and feather



Terminale sx-dx Lt-rt end unit





1400 55"

TS140B TD140B



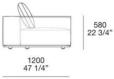
TS110C TD110C



580 22 3/4" 1200 47 1/4"



TS140D TD140D



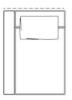


TS110D TD110D



580 22 3/4"









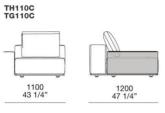
1400 55"

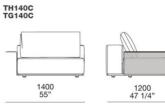






Terminale sx-dx con bracciolo Slim Lt-rt end unit with Slim arm

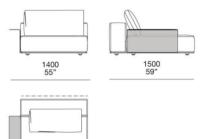




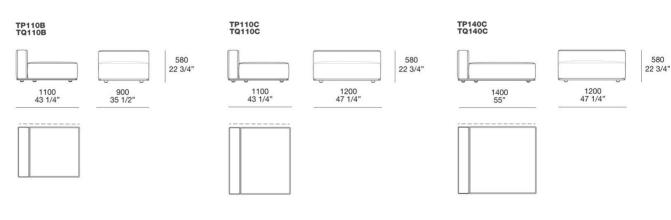




TH140D TG140D

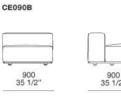


Terminale isola sx-dx Lt-rt island end unit



WESTSIDE JEAN-MARIE MASSAUD (2020)

> Centrale Central unit







1200 47 1/4"







CE090C



580 22 3/4" 1200 47 1/4"



CE120C

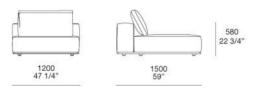
1200 47 1/4"







CE120D







Centrale con schienale con mensola Central unit with backrest with shelf





580 22 3/4" 900 35 1/2"



CM120B





CM090C



CM120C





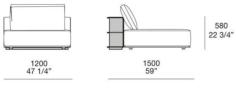
900 35 1/2"



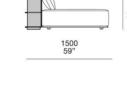


1200 47 1/4"

CM120D







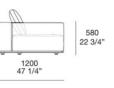
580 22 3/4"

WESTSIDE JEAN-MARIE MASSAUD (2020)

Angolo sx-dx Lt-rt corner

AS120C AD120C















LO120B

Chaise Longue

LO90B

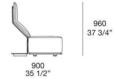




















900 35 1/2"







960 37 3/4"

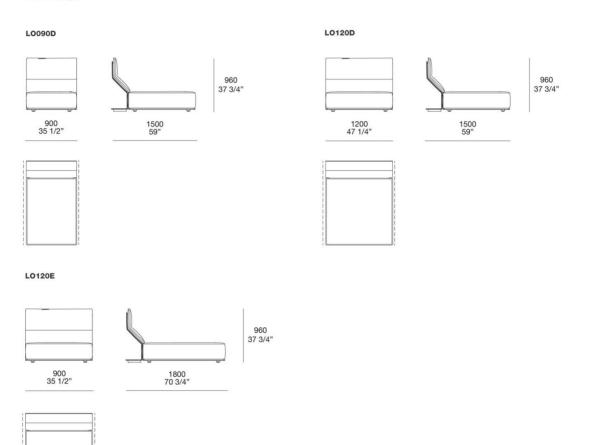






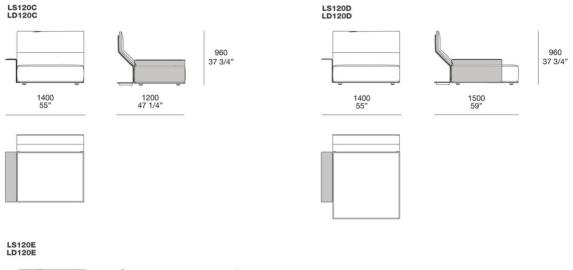


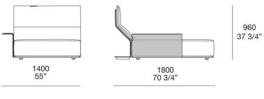
Chaise Longue



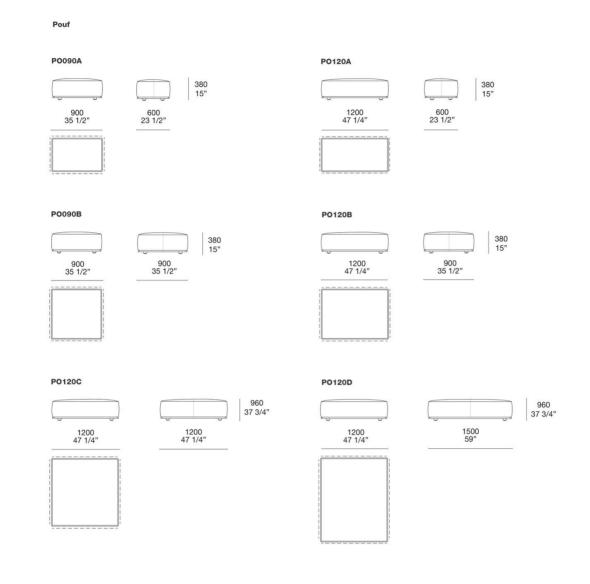


Chaise Longue sx-dx con bracciolo Slim Lt-rt chaise longue with Slim arm



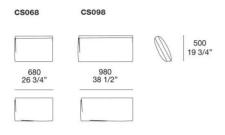


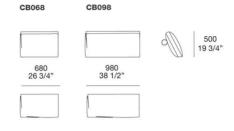




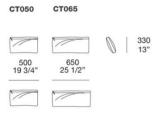


Cuscino schienale con o senza rullo Ø 90 Backrest cushions with or without roll cushion Ø 90






Cuscino opzionale Comfort Optional Comfort cushions



PH098



Cuscino opzionale a fascia Optional band cushion

Poggiatesta Headrest

PH068

680 26 3/4"



500 19 3/4"





Schienale mobile Movable backrest

SM065

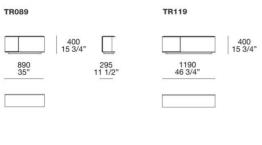




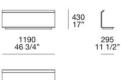




Elemento retro con mensola Behind sofa element with shelf



TR119G



TR89G



Tavolino retrodivano Behind sofa coffee table

TR180 TR210 13 1/2" 13 1/2" 70 3/4" 17 3/4" 82 3/4" 17 3/4" 17 3/4" CA002 TR240 13 1/2" 10 1/4" 94 1/2" 17 3/4" 16 1/4" 22 1/2"

11 1/2"

WESTSIDE FINISHINGS\COVER\FABRIC (39)



FINISHINGS\COVER\LEATHER (8)



WESTSIDE

FINISHINGS\FEET\ BROWN NICKEL MAT PAINTED (1)



BROWN NICKEL MAT PAINTED